GREYSTON

PROBE TEMPERATURE TRANSMITTERS TE500 Series

GREYSTON

Precision temperature control/sensing

GREYSTONE

FEATURES:

Σ

ш

S

>

S


≻ ש

К

Ζ

ш

- Precision RTD sensing element
- Choice of scaled ranges and outputs
- Various enclosure styles
- Various configurations
- Custom laser etching available



Peace of mind through reliable temperature monitoring

GREYSTONE HAS AN ISO 9001 REGISTERED QUALITY SYSTEM

TE500 - TEMPERATURE TRANSMITTER CONFIGURATIONS

FEATURES:

The TE500 temperature transmitters offer a platinum RTD's with transmitter which can be interfaced with a computerized monitoring or control system. A wide variety of configurations are available such as:

B) Duct Sensor - The B is for single point monitoring. It comes with a stainless steel probe which is available with various probe lengths and enclosures.
C) Immersion Sensor - The C comes in two configurations. It has either spring loaded or non-spring loaded probes and has a 1/2" NPT fitting to be mounted into a thermowell. It is available in various lengths and enclosures.
B) Comparison Sensor - The C comes in two configurations. It has either spring loaded or non-spring loaded probes and has a 1/2" NPT fitting to be mounted into a thermowell. It is available in various lengths and enclosures.

FD, D, DC & DR) Duct Averaging Sensor – The D, DR & FD models incorporate numerous sensors along the assembly and act as a single sensor averaging the temperature across the sensors. The DC is a continuous sensing element that senses a temperature change allong the entire proble length. They are available in various lengths. The FD probe is constructed of FT-6 rated plenum cable which allows for easy installation. The D & DC probes are constructed of bendable soft copper and the DR is a constructed of rigid stainless steel. Various enclosures are available.



E) & ES) Strap-on Sensor – The E comes with stainless steel probe and is available in several lengths and 1.5 m (5') of zip cable for remote mounting. The ES has an aluminum plate with an expandable 10" clamp assembly to strap directly to a pipe. Various enclosures are available.



F) **OSA Sensor** – The F comes in a hinged weatherproof ABS enclosure and incorporates a sun/wind shield to protect the sensor.



G) **Glass** – The sensor is encapsulated in a 1/2" square x 2" aluminum wafer that can be affixed to any surface. It comes with 5' of zip cable and various enclosures are available.





FL) Flying Lead – The FL comes with a 2" stainless steel probe and 1.8 m (6') of FT6 plenum rated cable for remote mounting. Various enclosures are available.



H) Stack – Is designed for installation in an exhaust stack to measure flue gas temperature. Comes standard with a mounting flange and weatherproof enclosure







RoHS

COMPLIANT

CE

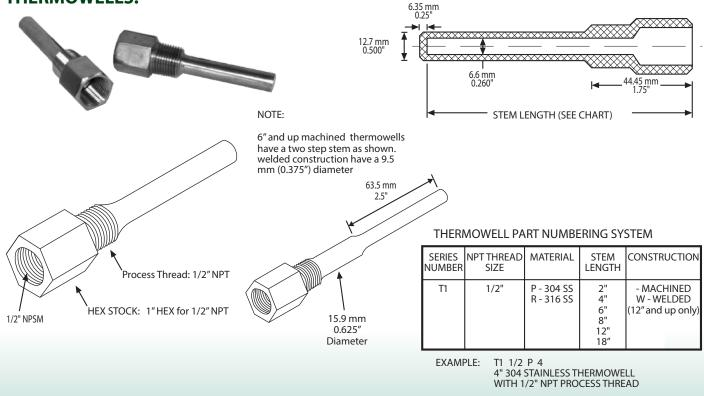
SPECIFICATIONS:

	* Type 4 - 100 Ω Platinum, IEC 751, 385 Alpha, wire wound
	*Type 28 - 1000 Ω Platinum, IEC 751, 385 Alpha, wire wound (Standard)
	*Must use for applications above 400°C (752°F)
Sensor Accuracy	±0.3°C (±0.54°F) @ 0°C (32°F)
Transmitter Output Signal	4-20mA current loop, 0-5 vdc, or 0-10 Vdc (factory configured)
	±0.1% of span, including linearity
	15-35 Vdc or 22-32 Vac
Minimum Loop Current	2 mA nominal (occurs with shorted sensor)
Maximum Loop Current	22.5 mA nominal (occurs with open sensor)
Maximum Loop Load	>600 ohms
0-5 Vdc Power Supply	10-35 Vdc or 10-32 Vac
0-10 Vdc Power Supply	15-35 Vdc or 15-32 Vac
Maximum Current (Voltage)	5 mA nominal
Maximum Output (Voltage)	Limited to <5.5 Vdc for 0-5 Vdc, <10.5 for 0-10 vdc
Input Voltage Effect	Negligible over specified operating range
RFI rejection	Good RFI rejection of normal frequencies with standard installation
Protection Circuitry	Reverse voltage protected and output limited
Probe Sensing Range	B, C, E, ES & Ğ: -20 - 105°C (-4 - 221°F)
	D, DR & FD: -20 - 60°C (-4 - 140°F)
	DC : -40 - 100°C (-40 - 212°F)
	F: -50 - 100°C (-58 - 212°F)
	H : -100 - 600°C (-148 - 1112°F)
	-40 - 85°C(-40 - 185°F)
	0-95% RH non-condensing
Probe Material	B, C, DR, E, FL & H: 6.35 mm (0.25") O.D., 304 series stainless steel
	D & DC: 7.94 mm (0.3125") O.D. soft copper
	ED: FT-6 rated plenum cable
	ES: 2" x 2" aluminum plate
	G: 0.5" x 0.5" x 2" aluminum wafer
Wire Material	B, C, DR, E, ES & G: PVC insulated, parallel bonded, 22 AWG
	D, FD & FL: FT-6 rated plenum cable, 22 AWG
	DC: PTFE insulated, 22 AWG
Final active	H: Fiberglass insulated, 24 AWG
Enclosure	Standard - ABS - UL94-5VB - IP61 (NEMA2)
	Round (E) - ABS - UL94-5VB - IP65 (NEMA 4X)
	Metal (M) - Galvanized Steel - IP50 (NEMA 1)
	Weatherproof (W) - Cast Aluminum - IP64 (NEMA 3X) Hinged Weatherproof (F) - ABS UL94-5VB - IP65 (NEMA 4X)
Wiring Connections	Screw terminal block (14 to 22 AWG)
winning connections	
	Transmitter Output Signal Transmitter Accuracy 4-20 mA loop Power Supply Minimum Loop Current Maximum Loop Load 0-5 Vdc Power Supply 0-10 Vdc Power Supply Maximum Current (Voltage) Maximum Output (Voltage) Input Voltage Effect RFI rejection Protection Circuitry

Type 2-100 Ω Platinum, IEC 751, 385 Alpha, thin film

Type 12 - 1000 Ω Platinum, IEC 751, 385 Alpha, thin film (Standard)

THERMOWELLS:





PRODUCT ORDERING INFORMATION:

MODEL		Descript	_	_	-									
TE500		ature Transmitter Series												
	Tempera													
	CODE	Style												
	B C	Duct mo Immersi												
	D	Duct ave	rage, flexible copper probe											
	DC DR	Duct ave	erage continuous, flexible copper probe erage, rigid stainless steel probe											
	E	Strap-or	n - 50 mm (2") probe assembly											
	ES F	Strap-or	n - Assembly clamps around pipe with copper plate c/w 254 mm (10″) stainless clamp linged ABS enclosure)											
	FD	Duct ave	erage, flexible plenum rated cable											
	FL G	Flying le Glass	ad											
	Ĥ		Stack (Requires sensor code 4 or 28)											
	CODE Enclosure (N/A for F or H) CODE Flex Duct Only (FD)													
		-		•		dard (no code required, le	ave blank)		B	ABS enclosure				
		E	Round	ABS, w/	/ gas	keted cover			С	Alum	inum wea	weatherproof box		
		M W		Metal utility boxDMetal utility boxAluminum weatherproof boxERound ABS, w/ gasketed cover										
			CODE			Type 12 is standard) latinum, IEC 751, 385 A	loba thin f	ilm						
			12	1000	Ω (Platinum, IEC 751, 385	Alpha, thin	film (S						
			4 28		100 Ω Platinum, IEC 751, 385 Alpha, wire wound * H Mounting Style (See below) 1000 Ω Platinum, IEC 751, 385 Alpha, wire wound (Standard) * H Mounting Style (See below)									
				1000	/ 12	Fidemani, IEC 7 51, 505	, apria, wire	. woun	a (Stana t		mounti	ig style (see below)		
				COL	DE	Probe Length (B, C, E, & H)	CODE		raging DC & DR)		CODE	Flex Duct Only (FD)		
				A2 50 mm (2") G3 1800 mm (6')-D				Α	1800 mm (6′)					
				B		100 mm (4") 150 mm (6")	H3 I3) mm (12 mm (20')-		B C	3600 mm (12′) 6100 mm (20′)		
				D	2	200 mm (8")	J3	7300) mm (24	′)-D	D	7300 mm (24′)		
				E2		300 mm (12") 450 mm (18")	K2 L2		mm (18") mm (24"'					
							M2		mm (36")-DR					
					CODE Fitting (only required for immersion "C")									
					A Spring loaded 1/2 " NPT E Non-spring loaded 1/2 " NPT									
					CODE Output Options									
					1A 4-20mA 2 or 3 wire									
					1D 0-5 VDC 3 wire									
		1E 0-10 VDC 3 wire												
					CODE Transmitter Scaled Range									
									(32°F - 95					
					2 0°C - 50°C (32 F - 122 F) 3 0°C - 100°C (32°F - 212°F)									
							4 50°C	50°C - 150°C (122°F - 302°F) 50°C - 250°C (122°F - 482°F)						
Ļ	Ļ	Ļ	V	ļ	,		↓ .	Custom ranges available upon request						
TE500	В	_	12	E2	>	- 1A	2							
12300	U	-	12	Ľ2			2							

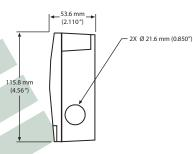
Greystone Energy Systems, Inc. reserves the right to make design modifications without prior notice.

EXAMPLE: Duct temperature transmitter, c/w 1000 Ω RTD, 12" S/S Probe, ABS enclosure, 4-20mA output with a 0°C-50°C (32°F-122°F) range.

* must use for high temperature applications over 400°C (752°F)

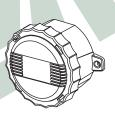


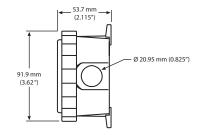
ENCLOSURE DIMENSIONS:

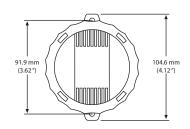


Mounting Holes (X2) Ø 5 mm (0.200") 84.3 mm (3.320") (3.320") (3.320") (3.320") (3.320") (3.320") (3.320") (3.320") (3.320") (3.320") (3.320") (3.320") (3.320")

ABS Enclosure

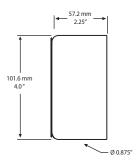


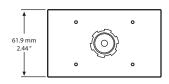




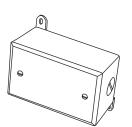
Round ABS Enclosure (E)



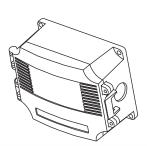




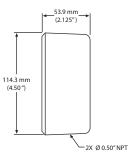
Metal Enclosure (M)



Weatherproof Enclosure (W)

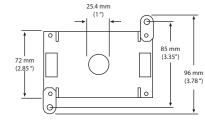


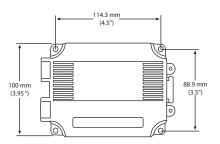




64 mm (2.5")

145 mm (5.7 ")







Go to Index

GREYSTONE ENERGY SYSTEMS, INC.

120-*) Thermal Compound - The 120- Thermal Conducting Compound is a zinc oxide-filled, dielectric, silicone oil-based compound that facilitates heat transfer by filling voids and gaps between mating surfaces. The operating temperature range is -40° to 200°C (-40° to 392°F). It is available in a 5 oz tube or 2 & 8 oz jars.



DC-01) Duct collar - The DC-01 is an adjustable collar for mounting the duct temperature sensor probes. it incorporates a foam backed mounting flange with 2 mounting holes. A compression type fitting accomodates a 1/4" probe and allows for an adjustable probe depth.



CC-1G) Averaging probe clip - The CC-1G is used to mount averaging sensors in duct applications. It can be used for probe diameters of 1/8",1/4" and 3/8". The bracket provides support and a smooth arc for direction reversal allowing for criss-crossing the duct. It eliminates kinking of the sensor and damaging the probe.

A fixed 1/4" probe may also be mounted as part of the bracket design using the scored break-off. It is made out of tough UL94V Nylon and limits heat/cold conduction to the probe and has multiple mounting holes to make mounting quick and easy.



TS17R-*) Probe clamp - The TS17R-* is a zinc plated, rubber coated tube clamp that can be used to secure a temperature probe. It is available in several sizes to fit a wide variety of probes.

V.10/13



ENERGY SYSTEMS INC

Greystone Energy Systems, Inc. 150 English Drive, Moncton, New Brunswick, Canada E1E 4G7

(506) 853-3057 Fax: (506) 853-6014 North America: 1-800-561-5611 e-mail: mail@greystoneenergy.com www.greystoneenergy.com



Greystone Energy Systems Inc. is one of North America's largest ISO registered manufacturers of HVAC/R sensors and transmitters for Building Automation Management Systems. We have conscientiously established a worldwide reputation as an industry leader by maintaining leadingedge design technology, prompt technical support, and a commitment to on-time deliveries. We take pride in our Quality Management System which is ISO 9001 certified, assuring our customers of consistent product reliability.

GREYSTONE HAS AN ISO 9001 REGISTERED OUALITY SYSTEM