SIEMENS

Submittal Sheet

Document No. 154-005P25 December 15, 2004

OpenAir™ GBB Series, 24V, 221 lb-in Non-spring Return, Direct-Coupled Electronic Damper Actuators







Description

The OpenAir direct-coupled, non-spring return electronic damper actuators provide modulating and three-position control of building HVAC dampers.

	Operating Voltage	Control		Cables		Built-in Control Options		
Product Number	24 Vac ± 20%	0 to 10 Vdc	3-position	Standard	Plenum	Feedback	Dual Auxiliary Switches	Span and Offset
GBB131.1U	•		•	•				
GBB131.1P	•		•		•			
GBB132.1U	•		•	•		•		
GBB132.1P	•		•		•	•		
GBB136.1U	•		•	•			•	
GBB136.1P	•		•		•		•	
GBB161.1U	•	•		•		•		
GBB161.1P	•	•			•	•		
GBB163.1U	•	•		•		•		•
GBB163.1P	•	•			•	•		•
GBB164.1U	•	•		•		•	•	•
GBB164.1P	•	•			•	•	•	•
GBB166.1U	•	•		•		•	•	
GBB166.1P	•	•			•	•	•	

Features

- · Built-in feedback on modulating units
- Unique self-centering shaft coupling
- Models available with dual, independently adjustable, auxiliary switches
- All modulating models offer built-in feedback
- Floating control models available with feedback potentiometer
- All metal housing
- Manual override
- 5° preload as shipped from factory
- Mechanical range adjustment capability by moving shaft coupling to desired position
- · Easily visible position indicator
- Precabled
- UL873 and cUL (C22.2 No. 24-93) listed
- CE conformity

Technical Data

Torque: 221 lb-in (25 Nm)

Runtime for 90°: 150 sec, 50 Hz/ 125 sec 60 Hz

Frequency: 50/60 Hz
Power consumption: 13x 16x

7 VA 8 VA

Equipment rating (24 Vac): Class 2 per UL/CSA
Noise level: <45 dBA (running)
Angle of rotation: 90° nominal, 95° max.

Shaft dimensions: 3/8 to 1-in. (8 to 25.6 mm) dia.

or 1/4 to 3/4-in. (6 to 18 mm) sq.,

3/4-in. (20 mm) min. length

Operating temperature: -25°F to 130°F (-32°C to 55°C)
Storage temperature: -40°F to 158°F (-40°C to 70°C)
Ambient humidity: 95% rh (non-condensing)
Pre-cabled connection: 18 AWG, 3 ft. (0.9m) long
Enclosure: NEMA 2, IP54 per EN60529
Material: Die cast aluminum alloy

Agency listings: UL873, cUL C22.2 No. 24-93

CE conformity: Electromagnetic compatibility 89/336/EEC

compatibility 89/336/E Low-voltage directive

73/23/EEC

Gear Lubrication: Silicone-free Weight: 4.4 lbs (2 kg)

Typical Specifications

Non-spring return damper actuators shall be the direct-coupled type that requires no connecting linkages. The non-spring return actuators shall have a self-centering damper shaft coupling that assures concentric alignment of the actuator's output coupling with the damper shaft and be capable of direct mounting to a shaft up to a 1-inch (25 mm) diameter. Actuators shall provide stall protection throughout the full range of rotation. All non-spring return actuators shall be capable of both clockwise and counterclockwise operation. All actuators shall hold position in the event of a power failure. All actuators shall return to the 0 position in the event that only the control signal is lost. All actuators shall provide a means of manually positioning the output coupling in the absence of power. Dual independently adjustable auxiliary switches must be integral to the actuator. All actuators must be precabled and provide an easily readable high contrast yellow on black position indicator. All actuators shall be UL873, CE and CSA22.2 listed and manufactured under ISO 9002 and ISO 14000 procedures. Actuators shall be designed for a minimum of 60,000 full stroke cycles at the actuators rated torque and temperatures. Actuators shall be as manufactured by Siemens Building Technologies.

Wiring Diagrams

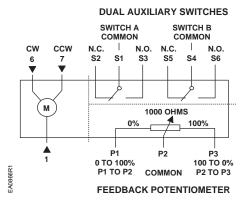


Figure 1. Three-position, 24 Vac.

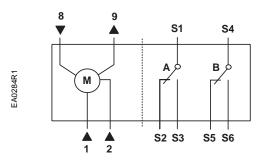


Figure 2. 0 to 10 Vdc, 24 Vac.

Dimensions

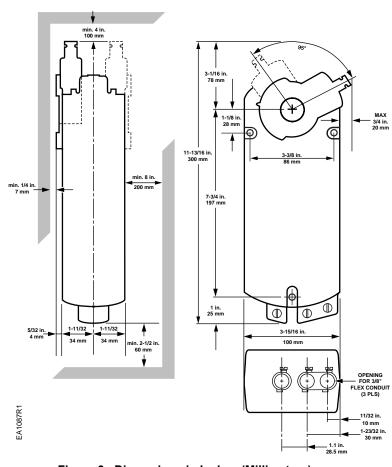


Figure 3. Dimensions in Inches (Millimeters).

Information in this publication is based on current specifications. The company reserves the right to make changes in specifications and models as design improvements are introduced. Flowrite is a trademark of Siemens Building Technologies, Inc. Other product or company names mentioned herein may be the trademarks of their respective owners. © 2004 Siemens Building Technologies, Inc.