

XEE-1501 Pulse Width/Voltage Transducer

Description

The KMC XEE-1501 Pulse Width/Voltage Transducer converts a pulse width signal into a voltage output signal. It is designed for interfacing building automation systems having pulse width modulated outputs with control devices requiring 0–10 VDC proportional signals.


The transducer mounts in a standard 3.25" snaptrack (supplied) and is powered by 24 VAC. The 0–10 VDC output signal is based on a 0–5 second pulse width, with 5 seconds equating to a 10 VDC output signal. The response is linear, i.e.: 2.5 second intervals would equate to a 5 VDC output signal.

On a loss of the pulsed input signal, the XEE-1501 will hold its last output for 60 seconds before resetting to 0 VDC.

Features

The KMC XEE-1501 Pulse Width/Voltage Transducer features:

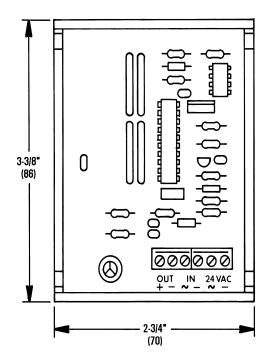
- Converts modulated outputs to proportional signals
- ◆ Linear response across output
- ♦ 60 second output hold on loss of input signal

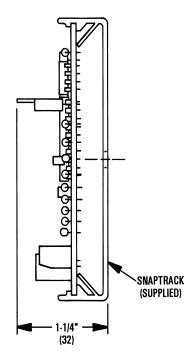


Application

The KMC XEE-1501 Pulse Width/Voltage Transducer is used to interface building automation systems using pulse width modulated outputs with control devices requiring 0–10 VDC proportional signals.

All dimensions are in inches(mm)





Specifications

Input Signal 24 VAC; 60 Hz or 50 Hz

Pulse Width 5 sec. (60 Hz) for 100% (10 VDC)

6 sec. (50 Hz) for 100% (10 VDC)

Output Signal 0-10 VDC @ 15 mA.

Supply Voltage 24 VAC +20/-15%, 50/60 Hz,

0.5 VA

Accuracy ±2%

Mounting 2.75" (70 mm) section of 3.25"

(83 mm) snaptrack supplied for panel mounting. Not position

sensitive.

Connections Wire clamp type 14–22 AWG, CU

Weight 2 oz. (56 grams)

Temperature Limits

Operating 40° to 120° F (4° to 49° C) Shipping -40° to 140° F (-40° to 60° C) KMC Controls, Inc.

19476 Industrial Drive New Paris, IN 46553 574.831.5250

www.kmccontrols.com

© 2003 KMC Controls Inc. 874-035-01A